Cincinnati State Technical & Community College

Cincinnati, OH (513) 569-1500

Student Characteristics - Fall 2009

TOTAL ENROLLMENT	10,326

Enrollment Status

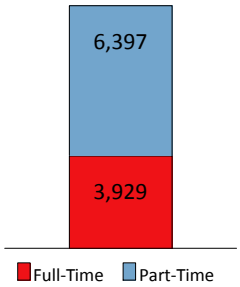

STUDENT PROFILE

Student Level		
Undergraduate	10,300	100%
High School (Dual Enrolled)	26	0%
Gender		
Women	5,423	53%
Men	4,903	47%
Race / Ethnicity		
White, non-Hispanic	6,394	62%
Black, non-Hispanic	2,568	25%
Hispanic	122	1%
Asian or Pacific Islander	139	1%
American Indian / Alaskan Native	35	<1%
Non-Resident Alien / Race Unknown	1,068	10%
Geographic Distribution		
Ohio		90%
Other US States and Territories		10%
Other Countries		<1%
Age		
Average Age		28
Percent of Students Age 25 or Older		52%

Undergraduate Success and Progress Rate

First-Time, Full-Time, Degree-Seeking Students Starting in Fall 2004 — 590

3 Years Later

- Percent that Graduated from an Ohio Public Institution 12%
- Percent Still Enrolled at Same Institution 32%
- Percent that Transferred to another Ohio Institution 6%

6 Years Later

- Percent that Graduated from an Ohio Public Institution 24%
- Percent Still Enrolled at Same Institution 8%
- Percent that Transferred to another Ohio Institution 4%

First-Time, Part-Time, Degree-Seeking Students Starting in Fall 2004 — 190

3 Years Later

- Percent that Graduated from an Ohio Public Institution 3%
- Percent Still Enrolled at Same Institution 29%
- Percent that Transferred to another Ohio Institution 5%

6 Years Later

- Percent that Graduated from an Ohio Public Institution 13%
- Percent Still Enrolled at Same Institution 12%
- Percent that Transferred to another Ohio Institution 1%

Retention of Fall 2008 First-Time, Full-Time, Degree-Seeking Students

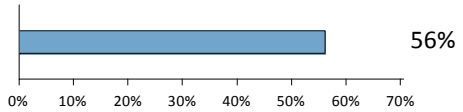

Percent Retained in Fall 2009

Tuition and Financial Aid

Annual FY 2010 tuition and fees (sticker price) for in-state, undergraduate students before financial aid was $3,909. The cost to attend Cincinnati State Technical & Community College varies based on the individual circumstances of students and may be reduced through grants and scholarships.

Financial Aid Awarded to Students

Overall Financial Aid

- 68% of first-time, full-time, degree-seeking students in 2008-09 received financial aid of some type including need-based grants and loans, work-study, and non need-based scholarships.

Federal Financial Aid

- 40% of first-time, full-time, degree-seeking students in 2008-09 received a federal grant. The average grant for the year was $2,683.

Institutional Aid

- 5% of first-time, full-time, degree-seeking students in 2008-09 received an institutional grant. The average grant for the year was $3,165.

State Financial Aid

- 31% of first-time, full-time, degree-seeking students in 2008-09 received a state grant. The average grant for the year was $2,182.

Federal Loans

- 52% of first-time, full-time, degree-seeking students in 2008-09 received a federal loan. The average loan amount for the year was $4,104.

Percent of First-Time Students in FY 2009 Receiving Each Type of Financial Aid.

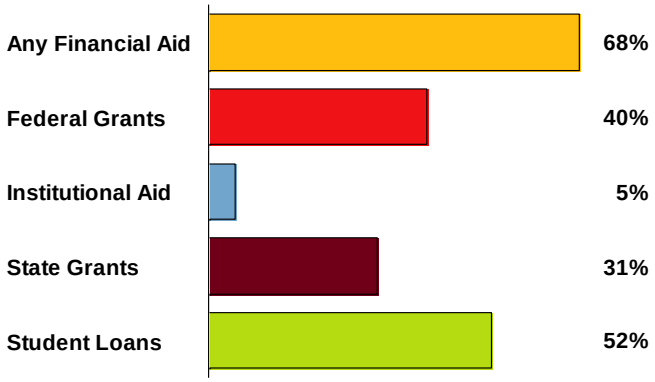

NOTE: Students may receive aid from more than one source.

Degrees and Areas of Study

Degrees Awarded at Cincinnati State Technical & Community College in FY 2009-10

	All Students	First-Generation College	Minority
Associate Degrees	1,134	447	195
Certificates	369	128	88
Total	1,503	575	283

Areas of Study with the Largest Number of Associate Degrees Awarded in 2009-10

Health	24%
Engineering	20%
Arts & Humanities	19%
Business	17%
Services	10%
All Other Degree Areas	10%
	100%

Study at Cincinnati State

Classroom Environment - Fall 2009

% of Classes with Fewer than 30 Students	93%
% of Classes with Fewer than 50 Students	99%
Students Engaged in Internships/Co-Op/Field Experience	2,204

Full-Time Instructional Faculty - FY 2009

Total Full-Time Faculty	180
% Women	54%
% from Minority Groups	14%
% with Master's Degree or Higher	73%

Post-Graduation Outcomes of Spring 2009 Associate Degree Graduates
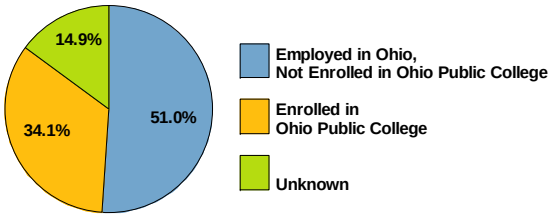
- Employment in Ohio in 4th Quarter 2009
- Ohio Public College Enrollment in 2009-10